Electronic odometer GEL 2510

for rail vehicles



Technical information Version 08.12



General

- Energy self-sufficient and compact sensor for the contactless acquisition of mileage
- Magnetic sensor technology is robust and durable, and also resistant to dirt, oil, humidity and vibration
- Reliable and exact mileage acquisition
- Non-volatile storage of the mileage, as well as axle and wagon information
- Monitoring of temperature thresholds using integrated temperature sensor
- High EMC performance and interference immunity, ATEX approved
- Authenticated, wireless data transmission using RFID reader
- Maintenance-free sensor with long service life without battery

Features

- ▶ High protection class IP 68
- Energy self-sufficient, no batteries
- ▶ High vibration resistance IEC 6173 cat. 3
- ▶ Ignition protection II 2 G EEx ib IIB T4
- ▶ Operating temperature -40 °C to +85 °C

Advantages

- Easy, tamper-proof installation in bearing cover, can be retrofitted
- Maintenance-free and durable as no battery and no mechanical wear parts
- Safe even in potentially explosive atmospheres
- Convenient data evaluation with secure RFID data transmission
- Integrated temperature threshold monitoring

Fields of application

Railway goods wagons and tank wagons, also in potentially explosive atmospheres.

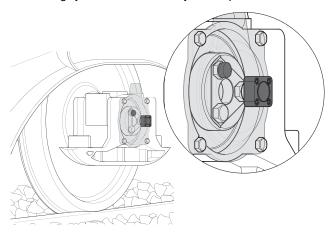
Internet: www.lenord.de E-Mail: info@lenord.de Phone: +49 208 9963-0 Fax: +49 208 676292 Lenord, Bauer & Co. GmbH Dohlenstraße 32 46145 Oberhausen, GERMANY

Description

Construction and design

The GEL 2510 was specially developed for the reliable and exact acquisition of the mileage of carrying axles on rail vehicles. The maintenance-free and energy self-sufficient sensor obtains the necessary energy from the rotary movement of the axle and transmits the mileage and wagon data acquired to a mobile terminal using RFID.

The measuring system comprises a magnet assembly that, e.g., is fastened to the pressure plate for the wheel bearing, and the GEL 2510. The latter is mounted on the exterior on the wheel bearing cover and features a low overall height of 25 mm. Due to the contactless magnetic scanning, the measuring system is mechanically de-coupled from the axle.



GEL 2510 mounted on wheel set bearing cover with magnet assembly mounted underneath

To be able to equip the most common wheel bearing types, 4 housing shapes are available. As a result the GEL 2510 can be integrated into existing wheel sets without the need for design modification.

The fastening screws are protected by the protective caps, these caps are firmly pressed on after assembly. The protective caps cannot be removed without damaging them, as a result tampering can be detected at any time.

The odometer GEL 2510 is certified in accordance with ATEX, ignition protection II 2 G EEx ib IIB T4, and can be used in potentially explosive atmospheres.

The odometer does not contain any wear parts and does not require a battery, as a consequence it is completely maintenance-free and extremely durable.

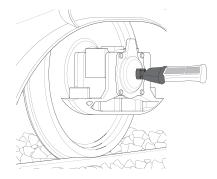
Function

The odometer is mounted in the existing wheel set bearing cover such that the active surface on the sensor can reliably detect the magnetic field from the magnet assembly. If the wagon is in motion, the magnet rotates with the axle and therefore moves past the odometer's sensor surface. During this process it induces in the odometer pulses that are counted to acquire the mileage. Along with the mileage, the odometer registers any temperatures that exceed the stipulated temperature thresholds. In addition, the pulses provide the necessary energy to operate the odometer. The data acquired is saved in an internal non-volatile memory. The internal memory can be read or written using a reader while the wagon is stationary.

Programming and data transmission

To program the odometer and to read the data acquired a mobile reader with additional RFID communication modules is used. The reader, an industrial PDA of type TDS Recon X, is equipped with a touchscreen and keypad and is available as an accessory.


To transmit data, the coil cover on the mobile reader is placed against the odometer with the wagon stationary. To ensure error-free data transmission, the reader outputs an acoustic warning signal which is muted on correct alignment.



During each transmission all the data are read electronically, an error due to reading or allocating the data incorrectly is therefore not possible.

The data in the odometer are encrypted to protect them against unauthorised access. They can only be read using the related reader.

The data transmission and configuration are undertaken using the application software RW2510. The software is installed on the reader in the factory and makes it possible to read, edit and write data in conjunction with the electronic odometer. Upon request the software can be customised for the specific customer, e.g. with access restrictions.



The data is transmitted from the reader to the PC via a USB port. The data collected can be further processed using common Office applications, ERP systems or maintenance programs.

Technical data - odometer GEL 2510

Odometer GEL 2510		
Power supply	No external supply (power is produced by a magnet/coil system while the axle rotates; the power is induced into the reader by the handheld that reads out the odometer data)	
Rated voltage (internal)	6 V DC in readout mode; 4-19 V DC in run mode	
Operating and storage temperature	-40 °C - +85 °C	
Humidity	0-98%, condensing	
Protection class	IP 68	
EMC	according to EN 50121-3-2	
Shock/vibration	according to IEC 61373, Cat. 3	
Explosion protection	according to ATEX Directive 94/9/EC	
Explosion-protection class	II 2G EEx ib IIB T4	
Certificate number	BVS 06 ATEX E027	
Type test	according to EN 50155	
Air gap between magnet and odometer	3.5 mm ±3 mm	
Material for odometer housing	aluminium AlSi12, anodised	
Weight of odometer	approx. 250 g	
Weight of magnet assembly	approx. 125 g (MG 25101)	
Recording velocity	from 30 rpm	
Maximum volocity	> 1200 rpm	
Temperature monitoring	threshold 70 °C and 85 °C	

Technical data - reader 2510PPC

Reader 2510PPC		
Operating temperature	-30 °C to +60°C	
Storage temperature	-40 °C to +70°C	
Memory	256 MB Flash	
Processor	400 MHz Intel PXA255 X-Scale processor	
Display	TFT color display	
Protection class	IP 67	
Vibration	MIL-STD 810F, method 514.5 procedure I & II	
Length	165 mm	
Width	95 mm	
Height	45 mm	
Weight	490 g incl. battery pack	

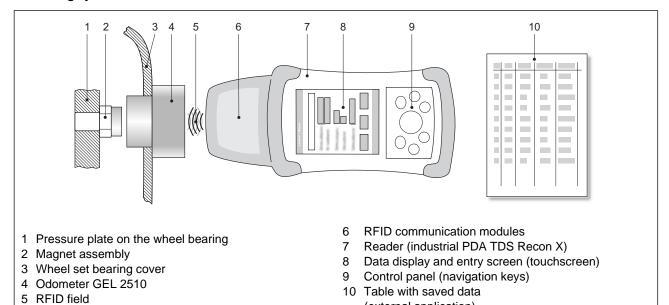
Technical data - magnet assembly MG 25104 / MG 25105

Magnet assembly MG 25104 / MG 25105		
Design	Magnet on screw	
• MG 25104	M20 × 60	
• MG 25105	M20 × 65	
Property class DIN ISO 4017	10.9	

DS21-2510 (08.12) Lenord, Bauer & Co. GmbH 3

Reader

Measuring system - construction



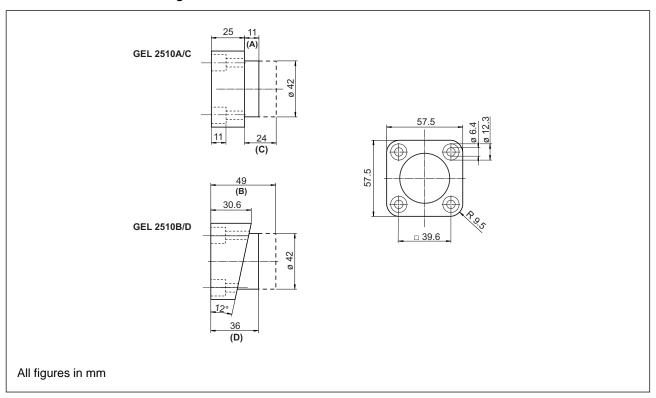
(external application)

Parameters saved

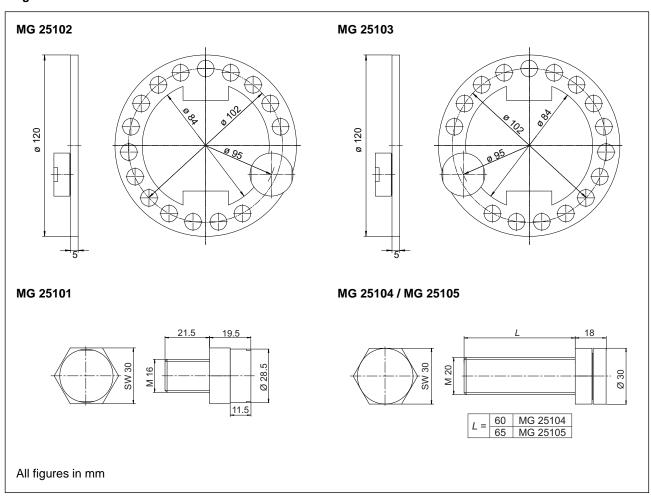
Parameter	Explanation	
Serial number	Odometer serial number as per rating plate	
Mileage	Value currently saved in the odometer (calculated from the number of wheel revolutions and the specific wheel diameter configured for the wheel set)	
Wheel set type and wheel set number	Unique identification and allocation	
Wheel diameter	Value configured for the wheel set. Can be corrected at any time (e.g. after re-profiling the wheel) to increase the accuracy. The kilometres counted up to this point are retained and the count is continued with the new diameter.	
Vehicle keeper marking	Factory-programmed identification number for the odometer owner (VKM in accordance with ERA-OTIF)	
Wagon number	Standardised identification data (UIC); optional information	
Last read on at	Date of the previous read action saved in the odometer Related mileage	
Reconfigured on at	Date of the last write action saved in the odometer Related mileage	
Temperature > 70/85 °C (yes/no)	Status indication for exceeding the temperature of 70 °C and/or 85 °C in the past	
Counter reading	Number of wheel revolutions acquired up to now	
Save cycles	Number of times the mileage has been saved	
Resolution DZ	Mode of operation set in the configuration mode:	
Resolution PWRF	Standard = normal operation Test = higher resolution for short test distances; after a distance of approx 11 km the odometer switches automatically to Standard	
Chip ID	Identification number of the RFID chip used in the odometer	
Firmware version	Odometer firmware version currently loaded	

Dimensional drawings

Odometer GEL 2510 with design A / B / C / D



Magnet assemblies



DS21-2510 (08.12) Lenord, Bauer & Co. GmbH

Type code, accessories

Type code

		Version
	Α	Short and straight
	В	Long and angular
		Long and straight
	D	Short and angular
2510	_	

Note: Customer-specific modifications to mechanical and electrical features are in principle possible. Such special designs have the identifier GEL 2510Y..., are manufactured to drawing or application description, and can vary from the standard technical specification.

Mounting kit

The mounting kits are included in the scope of supply of the GEL 2510.

Design	Mounting kit	Scope of supply
А	MB 25101	1 mounting kit: 1 gasket set, 4 fastening screws, 4 pairs of Nordlock locking washers, 4 protective covers for fastening screws
В	MB 25102	1 mounting kit: 1 gasket set, 4 fastening screws, 4 pairs of Nordlock locking washers, 4 protective covers for fastening screws
С	MB 25101	1 mounting kit: 1 gasket set, 4 fastening screws, 4 pairs of Nordlock locking washers, 4 protective covers for fastening screws
D	MB 25102	1 mounting kit: 1 gasket set, 4 fastening screws, 4 pairs of Nordlock locking washers, 4 protective covers for fastening screws

Accessories

Description	Order no.
Magnet assembly, screw M16 x 21.5	MG 25101
Magnet assembly, locking ring, magnet right	MG 25102
Magnet assembly, locking ring, magnet left	MG 25103
Magnet assembly, screw M20 x 60	MG 25104
Magnet assembly, screw M20 x 65	MG 25105
Industrial PDA type TDS Recon X (handheld) with RFID communication modules and application software RW2510	2510PPC

ATEX certificate - original version



(1)

(3)



EG-Baumusterprüfbescheinigung

(2) - Richtlinie 94/9/EG Geräte und Schutzsysteme zur bestimmungsgemäßen Verwendung in explosionsgefährdeten Bereichen

BVS 06 ATEX E 027

(4) Gerät: Umdrehungszähler Typ GEL 2510

(5) Hersteller: Lenord, Bauer & Co. GmbH

(6) Anschrift: 46145 Oberhausen

- (7) Die Bauart dieses Gerätes sowie die verschiedenen zulässigen Ausführungen sind in der Anlage zu dieser Baumusterprüfbescheinigung festgelegt.
- (8) Die Zertifizierungsstelle der EXAM BBG Prüf- und Zertifizier GmbH, benannte Stelle Nr. 0158 gemäß Artikel 9 der Richtlinie 94/9/EG des Europäischen Parlaments und des Rates vom 23. März 1994, bescheinigt, dass das Gerät die grundlegenden Sicherheits- und Gesundheitsanforderungen für die Konzeption und den Bau von Geräten und Schutzsystemen zur bestimmungsgemäßen Verwendung in explosionsgefährdeten Bereichen gemäß Anhang II der Richtlinie erfüllt.

Die Ergebnisse der Prüfung sind in dem Prüfprotokoll BVS PP 06.2011 EG niedergelegt.

(9) Die grundlegenden Sicherheits- und Gesundheitsanforderungen werden erfüllt durch Übereinstimmung mit

EN 50014:1997 + A1 - A2 Allgemeine Bestimmungen EN 50020:2002 Eigensicherheit 'i'

- (10) Falls das Zeichen "X" hinter der Bescheinigungsnummer steht, wird in der Anlage zu dieser Bescheinigung auf besondere Bedingungen für die sichere Anwendung des Gerätes hingewiesen.
- (11) Diese EG-Baumusterprüfbescheinigung bezieht sich nur auf die Konzeption und die Baumusterprüfung des beschriebenen Gerätes in Übereinstimmung mit der Richtlinie 94/9/EG.
 Für Herstellung und in Verkehr bringen des Gerätes sind weitere Anforderungen der Richtlinie zu erfüllen, die nicht durch diese Bescheinigung abgedeckt sind.
- (12) Die Kennzeichnung des Gerätes muss die folgenden Angaben enthalten:

(Ex) II 2G EEx ib IIB T4

EXAM BBG Prüf- und Zertifizier GmbH

Bochum, den 02. März 2006

Seite I von 2 zu BVS 06 ATEX E 027

Dieses Zertifikat darf nur unverändert weiterverbreitet werden.

Dinnendahlstraße 9 44809 Bochum Telefon 0234/3696-105 Telefax 0234/3696-110

DS21-2510 (08.12) Lenord, Bauer & Co. GmbH 7

We have agencies in:

Austria

Belgium

Canada

China

Czech Republic

Denmark

Finland

France

Germany

Great Britain

Israel

Italy

Korea

Malaysia

Netherlands

Norway

Portugal

Sweden

Switzerland

Spain

Turkey

USA



Lenord, Bauer & Co. GmbH Dohlenstraße 32

46145 Oberhausen, GERMANY

Phone: +49 208 9963–0 Fax: +49 208 676292 Internet: www.lenord.de E-Mail: info@lenord.de

Subject to technical modifications and typographical errors. The latest version can be downloaded at www.lenord.de.

